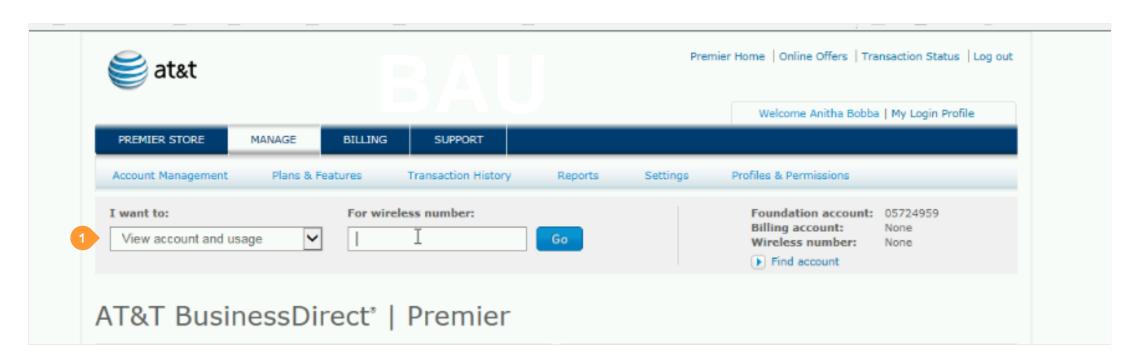
Taskbar Widget Design Proposal

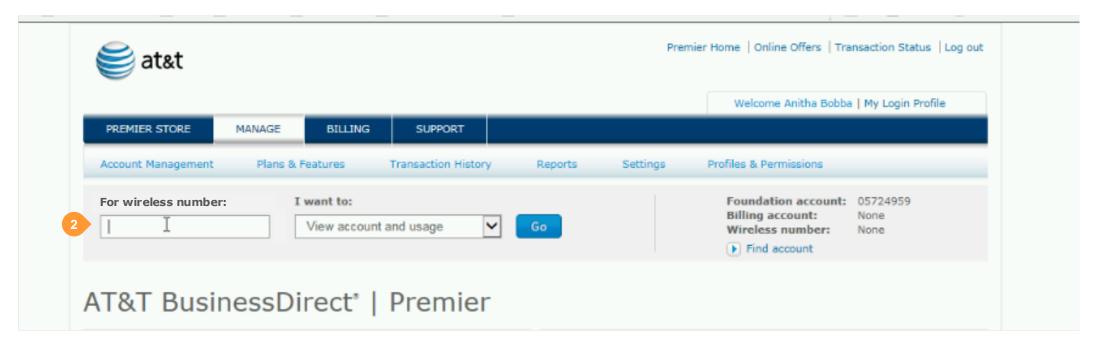
January 15, 2017

Hank Grebe, Information Architect Number of Pages: 7

Cover 1 Table of Contents
POC Widget Design 1
POC Widget Design 2
POC Widget Design 3
References
Revision History 2



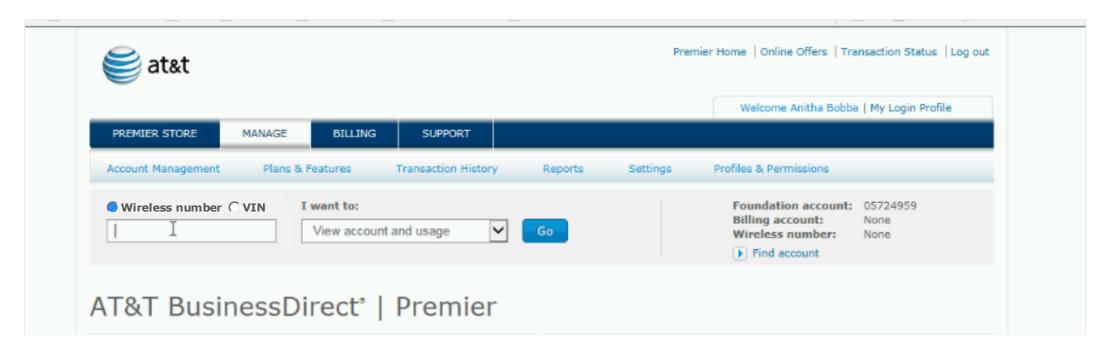
1. Current design: Choose action first, then object.



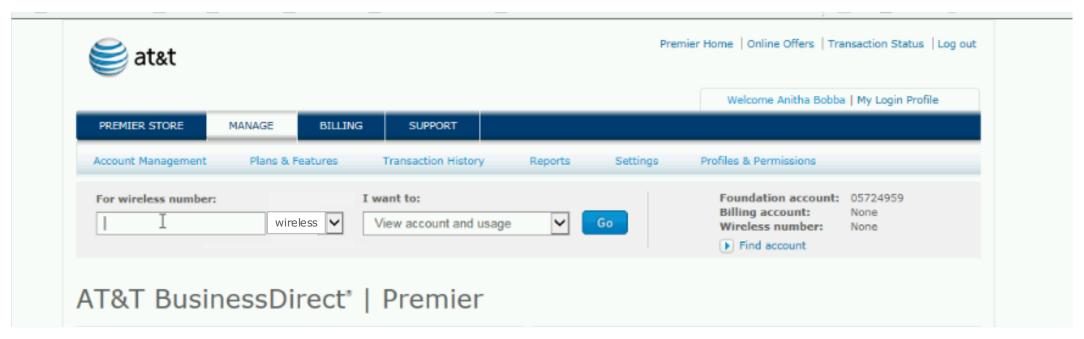
2. Proposed design: Object first, then choose Action.

1 Verb (action) first, noun (object) second

2 Noun (object) first, verb (action) second

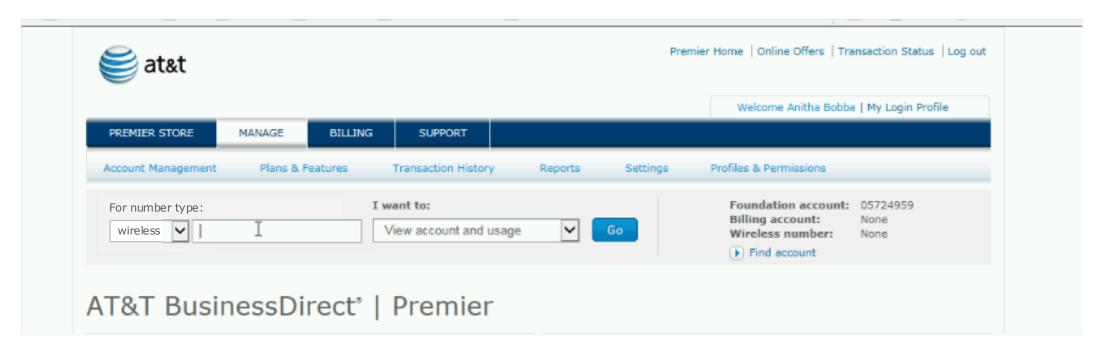


3. Proposed design: Choose object type first, then choose action.



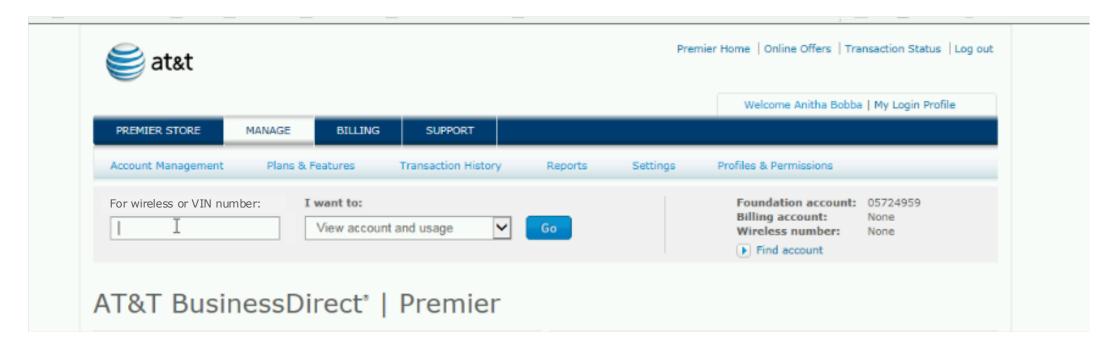
4. Proposed design: Choose object first with pulldown, then choose action.

This design is used on mobile devices and contact forms. It also provides robust flexibility for future number options.



5. Proposed design: Choose object first with pulldown menu at left, then choose action.

This design is used on mobile devices and contact forms. It also provides robust flexibility for future number options.



6. Proposed design: Text field programmed to detect valid CTN or VIN.

References

Object-focused vs Task-focused Design

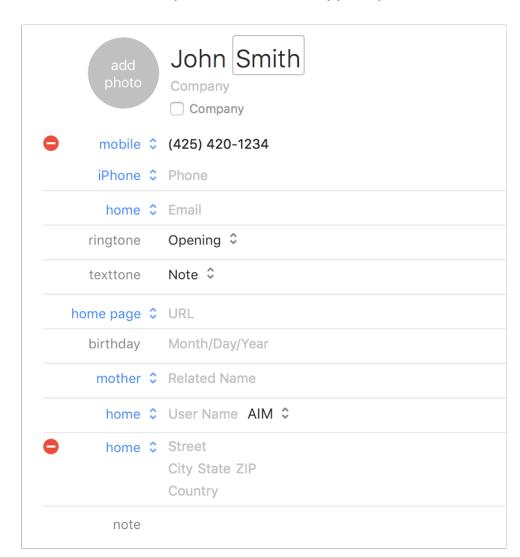
http://uxmastery.com/object-focused-vs-task-focused/

Text fields

https://material.google.com/components/text-fields.html

Apple Contacts app

Text fields have pull down data type options at left



Revision History

Date	10.00.	Description of Changes	Owner
2-Jun-16 14-Jan-17	v1.0	Initial document Update, delete background layers	
14-Jan-17	v1.1	Update, delete background layers	
-			
	-		